# Welcome World Travelers to Ms. Hall's World History Class!





- 1. Find a Seat
- 2. Take out a writing utensil {pencil/pen}
  - 3. Take a syllabus and a highlighter
- 4. Think about two truths and a lie about yourself

## Two Truths and Lie

- Stand up
- Introduce yourself. [First and Last Name]
- Present your two truths and a lie
- The class will guess which statement is the lie



- 1. I was born with twelve fingers
- 2. I have a never been on a plane
  - 3. I have tattoos

Instructor: Ms. Daria Hall

Classroom Number: A221

Office Hours M and Thu 2:30-4:00pm

**Phone** (980) 552-0250

Email: darial.hall@cms.k12.nc.us

Website:

#### **Course Description:**

Welcome World Travelers! During this year, we will deepen our historical thinking, literacy, and inquiry skills as well as understand global history through various points of views and themes. We will examine and analyze people, places, cultures, and ideas from the dawn of civilization to the modern age while learning geography. We will discuss how and why events that happened many years ago influence us today and strive to be conscious citizens.

#### Course Materials:

You will be required to bring the following items to class daily:

- 3 Ring Binder {Notebook/Passport} with a section devoted only to history class filled with college rule notebook paper and your course syllabus.
- Writing utensils i.e. black of dark blue and pencils with erasers. Everything handed in must be in pen.
- Textbook, Social Studies World History [ISBN 9780544668225], will be provided to the students.

#### Classroom Guidelines:


- 1. Come to class prepared with completed homework, passport, and other necessary materials.
- 2. Be respectful to your peers, teacher, and learning environment.
- 3. Be you...everyone else is taken!

Failure to abide by these expectations will result in the consequences outlined by the school discipline policy.

## Class Guidelines

- Be Prepared
  - Have your notebook, writing utensil, and technology.
  - Have a positive attitude!!!!!
  - Be ready to learn
    - Sit up and listen
    - Track the speaker
    - Ask and answer questions like a scholar
    - Respect those around you





### Class Guidelines

- Be Respectful
  - No usage of offensive language or slurs
    - Includes N-word, R-word, and F-word.
  - Keep your desk area neat
  - No personal grooming in class
  - No personal technology unless directed
  - Stay in your seats during direct instruction









## Class Guidelines

Be You!




"No one can make you feel inferior without your consent."

--Eleanor Roosevelt



# Rewards and Consequences

Rewards	Consequences	
Verbal Praise	Warning	
Merit	Time Out	
Contact Parents	Written statement	
Extra Points/Homework Pass	Contact Parents	
Raffle for Goodies	Referral	





#### Absences/Make Up:

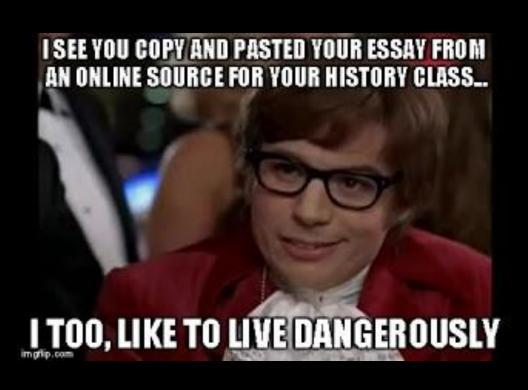
Coming to school is essential for your growth and development. According to district policy, in order to gain credit for the course, you must attend 90% of classes. Students may not exceed 10 days for absence. If class is missed, it is your responsibility to retrieve all missed work and resources from the designated spo Missing assignments should be turned in a timely fashion. For example, if you missed two days, you have two days to turn it in. All assessments will need to be made up within a week of your return.

#### Late Assignments:

Any assignment due must be received by email by 11:59pm or in person in the first five minutes of class on the due date. Any submissions received after the deadline will collect a three-point deduction each day it is late. No work will be accepted five days after the due date.


#### Academic Integrity:

According to the district policy, any student caught cheating and/or plagiarizing will receive the consequence outlined in the school discipline policy statement. A parent/teacher/student conference will also be requested. Copying another's work or failing to cite a source is not worth the loss of points, trust, and credibility.









#### Grading:

Scale		Category Weights		
100-90	A	Quarter 1	Formal	60%
89-80	В		Informal	20%
79-70	С		Midterm	20%
69- 60	D	Quarter 2	Formal	70%
59-0	F		Informal	30%

If there is a concern in regards to grades entered into PowerSchool, please inform me in person of via email I will only fix improper grade during the current quarter they were entered Formal assessments such as test or projects will be announced and given after a major unit while quizzes may or may not be. All assignments can include a variety of question type including matching, multiple choice, inferencing, graphs, maps, charts, documents, and short answer.

#### **Tentative Course Schedule:**

Quarter	Unit	Historical Travels Month(s)	
	1	Historical Tools and the Foundation of Civilization	August/September
	2	Early Empires and World Religions	September
1	3	The Medieval World	September
	4	Changes in Thought and Exploration	October
	Testing	Midterms	Mid October
	5	Revolutions and Rebellions	November-
	6	Global Conflict: WWI	November-
2	7	Global Conflict: WWII	November/December
	8	Post War to the Modern Age	December
	Testing	North Carolina Final Exam	January 14-17

Signature means *Cursive* [Cursive]




## Parent Homework

http://bit.ly/MsHallWH

#### Return as soon as possible ASAP

Student Name:					
Contact Information:					
1. Parent/Guardian Name:					
a. Relationship to student:					
b. Phone Number:					
i. When is the best time to contact?					
ii. Do you receive text messages? (Y/N)					
c. Email Address:					
2. Parent/Guardian Name:					
a. Relationship to student:					
b. Phone Number:					
i. When is the best time to contact?					
ii. Do you receive text messages? (Y/N)					
c. Email Address:					





## Ms. Hall expects me to...

- 1. Write the heading on all of my turned in work
- 2. Enter the class, sit in my seat, arrange my supplies, and work on the assignment posted.
- 3. Follow guidelines and procedures
- 4. Try even when I do not think I can





# What do you expect from me?



#### **Exit Ticket**

- Underneath your expectations write Syllabus Quiz
- Number your paper 1 to 10
- To answer the question write the phrase not the color or shape.



## After Activity

- Familiarize yourself where things are in my room.
- Read quotes and Memes



